

Starting Stage

(Fiscal Year 2004–2006)



Proteoglycan-Application Research Project

Hirosaki University

1 Bunkyo-cho, Hirosaki City, Aomori, 036-8560 JAPAN TEL: +81-172-39-3913

Core Research Organization

Hirosaki University

Maior Participating	IndustryKakuhiro Co., Ltd., Otsuka Chemical Co., Ltd., Glyco Japan Co., Ltd., and others

Research Organizations Academia····Hirosaki University

•

Government···Aomori Industrial Research Center

Main Results of City Area Program

1. Findings of the immunosuppressive effect and therapeutic effect of proteoglycans (PG) on inflammatory bowel disease

When PG was administered orally, an anti-inflammatory effect on colitis was recognized by observations of the hemorrhage state, hematological examination, and pathology.

Hirosaki University Proteoglycan Networks

Proteoglycan Tailor-Made Forum

- · Applications are expected in medicines with no side effects and safe long-term use.
- Applications are expected in specially designated health foods and foods for sick patients.
- 2. Success of the development of low-cost proteoglycan (PG) production

 The contamination of lipids in the purification process of proteoglycans is a longestablished problem. We sought to develop a simple procedure to separate lipids from proteoglycans, thereby enabling low-cost proteoglycan production. We hope to establish a preparation method for lipid-free dried powder proteoglycans that can be applied to functional foods or food materials.



Hirosaki University Natural Proteoglycan Powder

Approaches after Completion of Project

- 1. 'Custom-made proteoglycans'
- In order to establish a custom-made technology, we attempted to construct a proteoglycan sugar chain library. We sought to prepare an artificial (super) proteoglycan using enzymatic and chemical reconstruction technology. We then sought to develop a novel glycoengineering technique.
- We established a preparation method for foam card gel containing proteoglycan for the cartilage culture system, based on applied research into proteoglycans for medical use.
- Applied research focused on diagnosis technology that includes the proteoglycan as the target. We developed a novel, selective detection method of the glycosaminogrican of proteoglycans.
- These results suggest the possible application of proteoglycans for medical use.

2. Progress in the application of proteoglycans to functional foods

- In regard to functional foods, we focused on inflammatory bowel disease, and evaluated the utility of the proteoglycan to ensure that quality specifications matched usage requirements. We confirmed the protective efficacy by oral administration of the proteoglycan based on mouse models of chronic inflammatory bowel disease.
- We considered the purity and price issues regarding "the proteoglycan" as a food material.

Health Food Glyco-Material Rese Proteoglycan Development of a Proteoglycan Supply System for Adaptation to Usage Sugar Chain Core Proteir Applied Research Fields (One Example) ine supplies QOL Creation of Improvement New Industries Health Activation of Local Economy Promotion

Proteoglycan-Application Research Project

The contamination of lipids in the process of proteoglycan purification is a major problem to be overcome; however, we finally succeeded in removing the lipids from the proteoglycan preparation using a simple method that made it possible to provide the product at a low cost.

The development of preparation methods of lipid-free dried powder and its application to functional foods and materials are expected to be established as a business venture.

Starting Stage





(Fiscal Year 2004-2006)

Toyo Industrial Creative Center 2151-10 Ohjyoin, Niihama City, Ehime 792-0060 JAPAN TEL: +81-897-66-1111

Ehime Eastern A

Development of an Intelligent Functional Material and its Application

Core Research Organizations

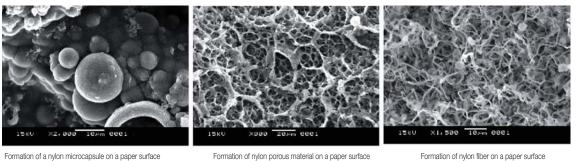
Niihama National College of Technology, Paper Industrial Research Center of Ehime Prefecture

	Major Participating	IndustryUnicharm Corporation, KAMI SHOJI CO., LTD., Nissen Chemitec Corporation, and others	•
	Research Organizations	Academia…Niihama National College of Technology, Ehime University, and others	•
-		GovernmentPaper Industrial Research Center of Ehime Prefecture, Industrial Research Center of Ehime Prefecture, and others	•

Main Results of City Area Program

1. Development of a preparation technique for nylon polymer with the morphology of a microcapsule, porous material, and fiber on a paper surface

We studied the fixation of an intelligent material on a paper surface using the interfacial polymerization technique, with the aim of retaining the function of the intelligent material. We succeeded in developing a basic technique for the fixation and formation of the functional materials on the paper surface. The interfacial polymerization technique is expected to be a useful method for the fixation of intelligent material onto paper.

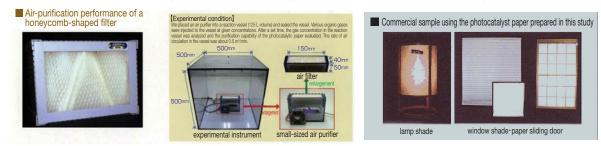


Formation of nylon porous material on a paper surface

Formation of nylon fiber on a paper surface

2. We succeeded in developing a preparation technique for high-performance photocatalytic paper


Titanium dioxide (TiO2) is well known as a photocatalyst, and has been applied to various products in the paper industry. However, the photocatalytic activity of TiO₂ fixed to paper tends to decrease due to overlapping by various binders. The TiO₂ rapidly decomposes the organic fibers of the paper. To solve these problems, we attempted to prepare photocatalytic paper with a multi-layer structure by overlapping two layers. One of the layers was designed to improve the physical strength, and the other to enhance the photocatalytic function. The paper prepared using this technique showed high photocatalytic activity and physical strength.



Approaches after Completion of Project

•Development of a deodorizing device

Three companies in our local area are developing a deodorizing device for pet shops and nursing homes using our high-performance photocatalytic paper and a supplementary system.



Experimental instrument equipped with a cold cathode fluorescent lamp