Development Stage

Ξ.

FΥ

2006

Main Results

1. Integration of haptic (sense of touch) device, and its advanced functionalization and application to medical equipment

1-2 Development and research of a noncontact tonometer by the phase shift method

2-1 Development of bio-quality evaluation system of ovum by haptic measurement

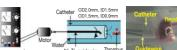
established. As a consequence, a tenfold more stable MTS was developed.

2. Development of bio-quality evaluation system of ovum and culture tissue by haptic measurement

Clinical studies of this circuit are in progress.

1-1 Development of high-performance ultrasound probe with haptic function and its application to clinical field

On the basis of the phase shift principle, an ultrasonic haptic probe, an optical tumor detection Power supply system, a catheter for haptic imaging of blood vessels, a functional catheter for the treatment of blood-brain tumor, a haptic probe for an arthroscope, a phase shift blood flow and pressure monitoring system, and a phase shift pulse oximeter were developed. Clinical studies of these devices are in progress.



Functional catheter for the treatment of blood-brain tumor

A novel phase shift circuit was developed that allows a system to oscillate with an extremely high frequency, and it was demonstrated that the measuring device with the novel phase shift circuit exhibited a highly stable performance.

Prototype of handy-type tonometer



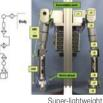
2-2 Tactile mapping

Micro Tactile Sensor The origin of error and instability of the Micro Tactile Sensor (MTS) during high-speed mapping was investigated. As a consequence, the stability of the MTS was increased 5.3-fold.

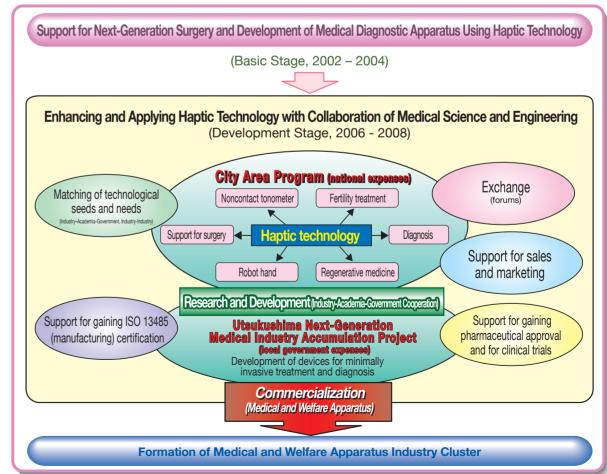
The method of optimizing the sensitivity and an effective fabrication process of a Micro Tactile Sensor (MTS) were

3. Development of next-generation gentle and soft robotic hand-arm system with haptic function and its application to medical support systems

A high-precision compact finger-type 3D-cam and an ultralight structure material were successfully developed and are now being used in the fabrication of a five-fingered robot hand.



eight-degrees-of-freedom ma



Koriyama Area

Enhancement and Application of Haptic Technology with Collaboration of Medical Science and Engineering

Framework for Project Promotion Project Director·······Kuniaki Fukui (President, Nippon Zenyaku Kogyo Co., Ltd.)	Major I Industry…I ATOM I
Chief ScientistIsao Saito (Professor, Department of Mechanical Engineering,	
College of Engineering, Nihon University)	Academia Fukush
Science and Technology Coordinator… Takashi Hashimoto	
Ryuichi Iritani	
Hirofumi Tateyama	Governme
	Fukushi
Core Research Organizations	

College of Engineering Nihon University, Fukushima Medical

Participating Research Organizations P&M Co. Ltd., ASTER INDUSTRIES CO. LTD., PRECISION TOOLS CO., Nidec Copal Corporation, and others ia...College of Engineering Nihon University, Fukushima Medical University,

TEL: +81-24-959-1951

Fukushima Prefecture Industrial Promotion Center

1-12 Machiikedai, Koriyama City, Fukushima 963-0215 JAPAN

shima University, and others

nent…Fukushima Technology Centre, hima Agricultural Technology Centre - Livestock Research Centre, and others

Aims of Proiect

University, Fukushima University

Nihon University (located in Koriyama City) in Fukushima Prefecture, has developed haptic technology, which is a Japan-original cutting-edge technology. In order to create the next-generation medical industry in Japan, it is essential to foster an up-to-date medical equipment industry with the haptic technology as its core. Therefore, to prompt the wide-spread use of this technology in state-of-the-art medical equipment, such as telemedicine devices and surgical robots, as well as in a clinical setting, research and development in the industry-academia-government collaborative City Area Program (Basic Stage) in Koriyama has been conducted, aiming at a wide range of use in the field of clinical treatment. The research and development of haptic technology has led to the development of new medical equipment and progress towards the next-generation medical and welfare equipment that is non- or minimally invasive for patients. Many other types of medical equipment have been tentatively fabricated with this technology.

(Fiscal Year 2006-2008)

In the City Area Program (Development Stage), the research and development of medical and welfare equipment based on the haptic technology is being conducted, and making use of the industry-academia-government network that has been built up, as well as the "Utsukushima next-generation medical industry accumulation project," it is aimed to accelerate the formation of a medical and welfare equipment industry cluster in the Koriyama area.

Contents of Project

This research is aimed at the realization of next-generation medical equipment through the use of the new haptic technology that can be fused with state-of-the-art equipment such as telemedicine devices and life support robots.

1. Integration of haptic (sense of touch) device, and its advanced functionalization and application to medical equipment

1-1 Development of high-performance ultrasound probe with haptic function and its application to the clinical field

The application of haptic technology in next-generation ultrasonic medical equipment that can detect the hardness of cirrhosis or hard lumps on the basis of touch, just like the hands, and produce an image is attempted.

1-2 Development and research of a noncontact tonometer by the phase shift method

A new tonometer is developed for diagnosis without direct contact between the object and the measuring probe (augen), unlike the conventional contact probes, by using supersonic waves that are transmitted through air.

2. Development of bio-quality evaluation system of ovum and culture tissue by haptic measurement

2-1 Development of bio-quality evaluation system of ovum by haptic measurement

A system for evaluating the bio-quality of the ovum on the basis of its biomechanics properties is completed through the use of haptic technologies to (1) improve the reliability of the Micro-Tactile Sensor (MTS) probe, (2) develop a chamber for cultured cell measurement, (3) improve the functions of the MTS integrated with a monitoring technique of the respiration rate of oxygen, and (4) conduct clinical evaluation.

2-2 Tactile mapping

A system for evaluating the bio-quality by measuring the bio-mechanics property at the culture tissue level is completed by (1) increasing the MTS probe speed, (2) developing a probe scanning system, (3) developing a culture tissue chamber for measurement, and (4) conducting clinical evaluation.

3. Development of next-generation gentle and soft robotic hand-arm system with haptic function and its application to medical support systems

A robotic hand-arm system with the minimum possible weight will be realized through an optimal structural design and systematic joint mechanisms using lightweight and direct-acting actuators made of a composite functional material, all of which were achieved through a close relationship among experts in different fields, such as those of materials, sensors and systems.

The ultimate aim is to improve the usability of next-generation hand-arm systems of robots that are intended to exist alongside humans, by integrating the results of psychological analysis and evaluation by experts and the advanced sensor device or lightweight and flexible enclosure realized through the research